# LINKING COMMUNITIES THROUGH TRANSPORTATION OPTIONS

Omaha, Nebraska May 15-16, 2014



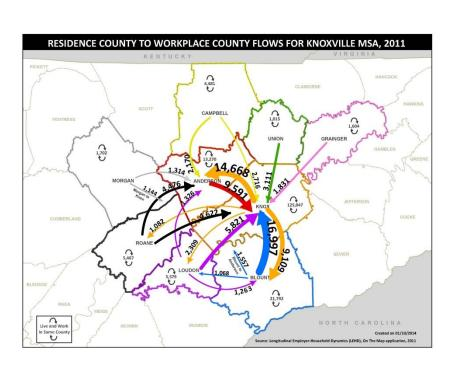


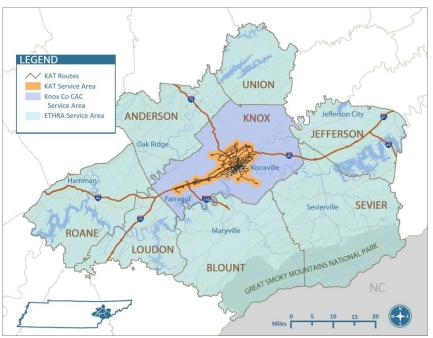


## Regional Commuting Patterns

### **Daily Commuting Patterns**

### **Service Area Public Transportation**











## **Commuting in the Region**

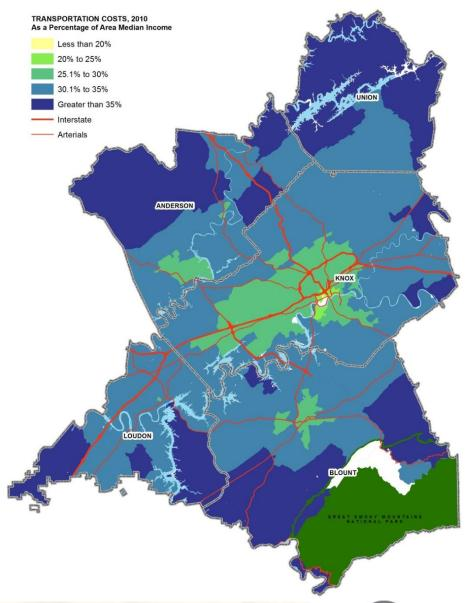
Average cost to commute represents 32% of household income.

Traffic congestion is highest in Blount and Knox Counties.

Fixed – Route transit is limited to the City of Knoxville.

Only one in 5 streets in the region has sidewalks for pedestrian traffic.

Low-density development in the region does not support pubic transit.









## **Blount County at a Glance**


Population - 124,177

Growth Increase – 16.9% (2010-2012 census)


Percent of Residents – 16.8% living in poverty

Percent of residents – 15.6% 65 or older

Percent of Residents – 7.9% 65+ living in poverty









## **Capacity Building Projects Blount County Senior Action Council**

Provide Transportation Options to Seniors 60+ who do not drive

- Essential Trips Medical/Grocery
- Door-to-Door
- Scheduled/Reliable

#### Use local resources available

- Volunteers with Community Spirit
- Faith-Based Organizations
- Community Organizations
- Community Connections

#### Work Plan

- Community Awareness 7/2013
- Recruit Volunteers 9/2013
- Screen and Train Drivers 9/2013
- Launch Service 10/2013













## Celebrates 1000<sup>th</sup> Ride – April 9, 2014

#### **Project Progress**

Grant Contribution: \$4995

Members: 64

Average age: 78

Drivers: 43

Average age: 66

The SMiles program will also be presented at a workshop for the n4a (National Area Agency on Aging Association) July Conference In Dallas.







